

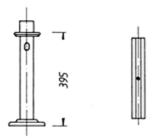
# Accessories for candelabra and wall arms

## Top sections for multi boom

They are required to design a multi-arm luminaire and can accommodate up to four booms. The attachment is done at the candelabra top part by screwing.

Material: Cast iron or cast aluminum Paint: 3-times incl rustproofing, top coat as desired.

340

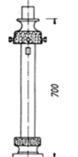




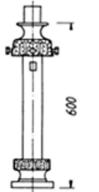
Fastening elements: VA - screws spigot size above: 60 mm Outer diameter spigot size below: 44 mm Inner diameter Weight: 8,5 kg Boom: 1404 A

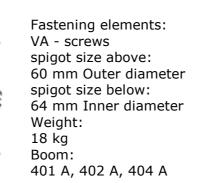
### No. 550 and Compensation shell no. 550 S

No. 555 and Compensation shell no. 555 S



Fastening elements: VA - screws spigot size above: 60 mm Outer diameter spigot size below: 64 mm Inner diameter Weight: 20 kg Boom: 403 A, 405 A





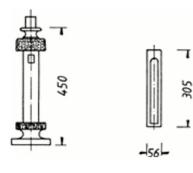


# Accessories for candelabra and wall arms

## Top sections for multi boom

They are required to design a multi-arm luminaire and can accommodate up to four booms. The attachment is done at the candelabra top part by screwing.

Material: Cast iron or cast aluminum Paint: 3-times incl rustproofing, top coat as desired.



No. 560 and Compensation shell no. 560 S

Fastening elements: VA - screws spigot size above: 40 mm Outer diameter spigot size below: 44 mm Inner diameter Weight: 10 kg Boom: 1402 A



## Accessories for candelabra and wall arms

### Accessory Parts

#### Material:

Cast iron or cast aluminum Paint: 3-times incl rustproofing, top coat as desired. Fastening elements: VA - screws and grub screw





#### Ladder bow

It serves as an additional decorative element or candelabra extension for individual luminaires.

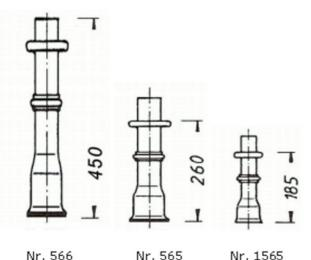
Nr 590: spigot size above: 60 mm Outer diameter spigot size below: 64 mm Inner diamete Weight: 9 kg

Nr 1590: spigot size above: 40 mm Outer diameter spigot size below: 44 mm Inner diameter Weight: 9 kg

### **Extension for central luminaire**

It is designed for a multi-arm luminaire to increase center luminaire and is mounted on the top section.

spigot size below: 64/44 mm Inner diameter spigot size above: 60/40 mm Outer diameter Weight: 4,5/ 2 kg



Nr. 566

Nr. 565



# Accessories for candelabra and wall arms

### Accessory Parts

Material:

Cast iron or cast aluminum Paint: 3-times incl rustproofing, top coat as desired. Fastening elements: VA - screws and grub screw

### **Final crowns**

They serve as the final parts of the attachment piece in multi-arm lamps without center luminaire.

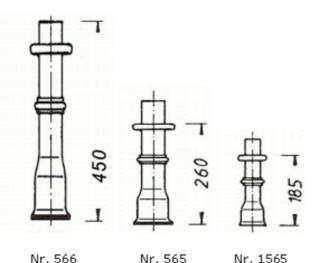




spigot size: 64/44 mm Inner diameter Weight: 2,5/0,8 kg

Nr. 570

Nr. 1570



### **Extension for central luminaire**

It is designed for a multi-arm luminaire to increase center luminaire and is mounted on the top section.

spigot size below: 64/44 mm Inner diameter spigot size above: 60/40 mm Outer diameter Weight: 4,5/ 2 kg

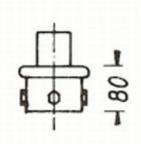


## Accessories for candelabra and wall arms

### Accessory Parts

Material:

Cast iron or cast aluminum Paint: 3-times incl rustproofing, top coat as desired. Fastening elements: VA - screws and grub screw



#### **Reducing piece**

It is used to reduce the spigot size with candelabras from 76 mm to 60 mm outside diameter

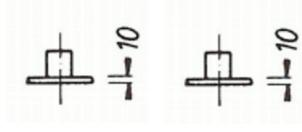
spigot size below: 80 mm Inner diameter Weight: 3 kg

Nr. 575

### **Mounting flange**

It is used for direct mounting of luminaires on a wall or a pedestal.

spigot size below: 80 mm Innendurchmesser Weight: 3 kg



Nr. 580



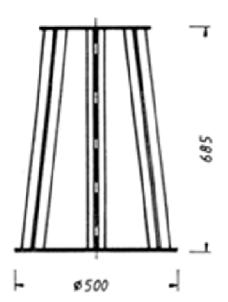
# Accessories for candelabra and wall arms

## Ground ancor and ground basket

They are required to anchor the luminaires candelabra in the ground. The mounting of candelabra by means of screw connection.

Material:

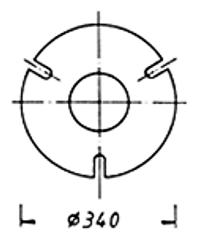
Welded steel construction, hot galvanized Varnishing: Flange plate, RAL color as desired Connection elements: M16 bolts, washers and nuts from VA



### Groundbasket E1

for candelabra Nr. 600, 610, 630, 650, 660 and 670  $\,$ 

Flange dimensions E1/E3





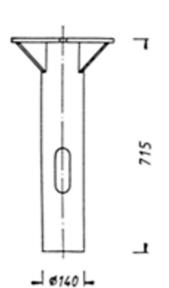
# Accessories for candelabra and wall arms

## Ground ancor and ground basket

They are required to anchor the luminaires candelabra in the ground. The mounting of candelabra by means of screw connection.

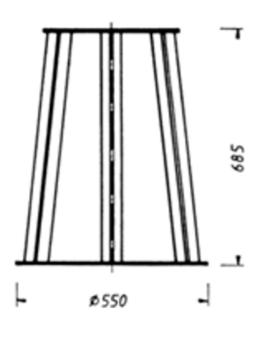
Material:

Welded steel construction, hot galvanized Varnishing: Flange plate, RAL color as desired Connection elements: M16 bolts, washers and nuts from VA



### **Groundancor E3**

for candelabra Nr. 600, 610, 630, 650, 660 and 670  $\,$ 



### Groundbasket E2

for candelabra Nr. 620 and 640



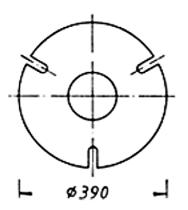
# Accessories for candelabra and wall arms

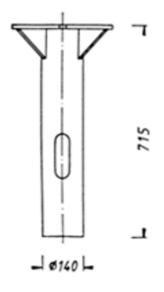
## Ground ancor and ground basket

They are required to anchor the luminaires candelabra in the ground. The mounting of candelabra by means of screw connection.

Material: Welded steel construction, hot galvanized Varnishing: Flange plate, RAL color as desired Connection elements: M16 bolts, washers and nuts from VA

Flange dimensions E2/E4





### **Groundancor E4**

for candelabra Nr. 620 and 640